
# **STAGWELL**GROUP

investing in the art & science of creativity



MAY 13 | 2020

# **2 WAYS** TO GET THROUGH THE CRISIS



# **2 GENERATIONS** FACING THE CRISIS

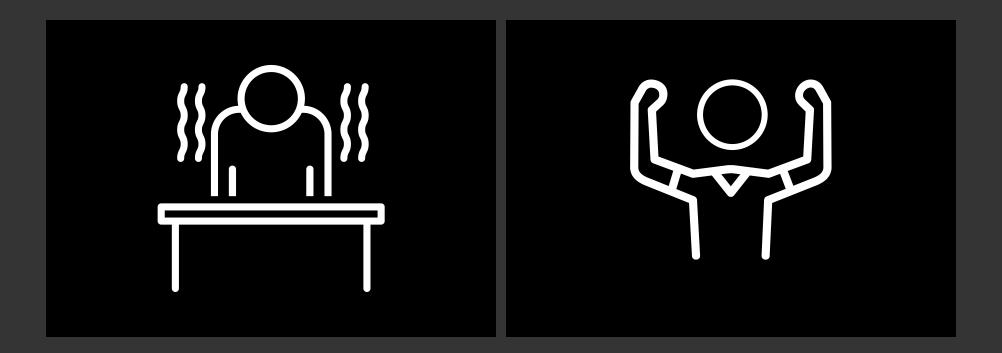


# **3 KINDS OF BUSINESSES** DEALING WITH THE CRISIS





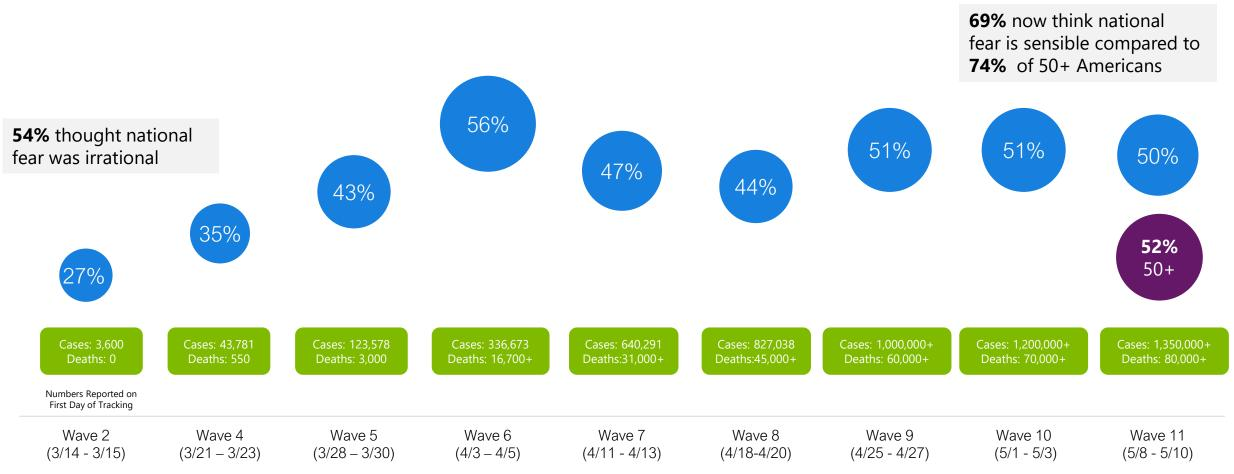
# **2 EMOTIONS** OF THE CRISIS



### **₽**

# AMERICAN FEAR REMAINS EVER-PRESENT EVEN AS STATES BEGIN TO REOPEN

Which of the following is true for you? "I fear I could die as a result of contracting coronavirus"



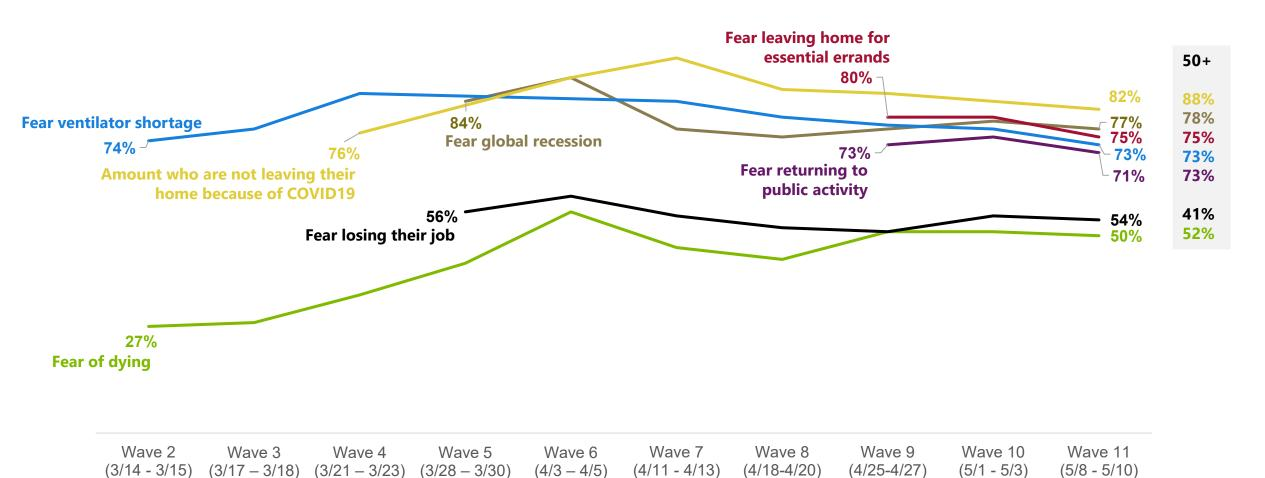
Source: Harris Poll COVID19 Tracker Wave 2-10

BASE: GENERAL PUBLIC W2 (2050); W3 2019); W4 (2023) W5 (2016); W6 (1993); W7 (2013); W8 (2029); W9 (2050); W10 (2039); W11 (2030)

Q18 Which of the following is true for you? I fear I could die as a result of contracting coronavirus/ I do not fear that I could die as a result of contracting coronavirus

### **BUT FEAR COMES IN WAVES:** FIRST HEALTH. THEN JOBS. & NOW, LEAVING THE HOUSE

Trended Fear Curves During COVID19

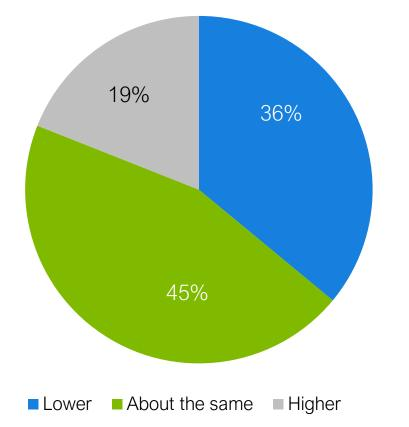


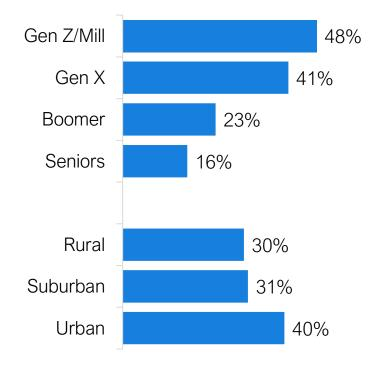
### **₽**

# AND OVER A THIRD EXPECT LOWER INCOME IN 2020 AND SEEKING NEW SOURCES

Do you think your income in 2020 will be lower, higher or about the same as it was in 2019?

34% have sought out new/additional sources of income

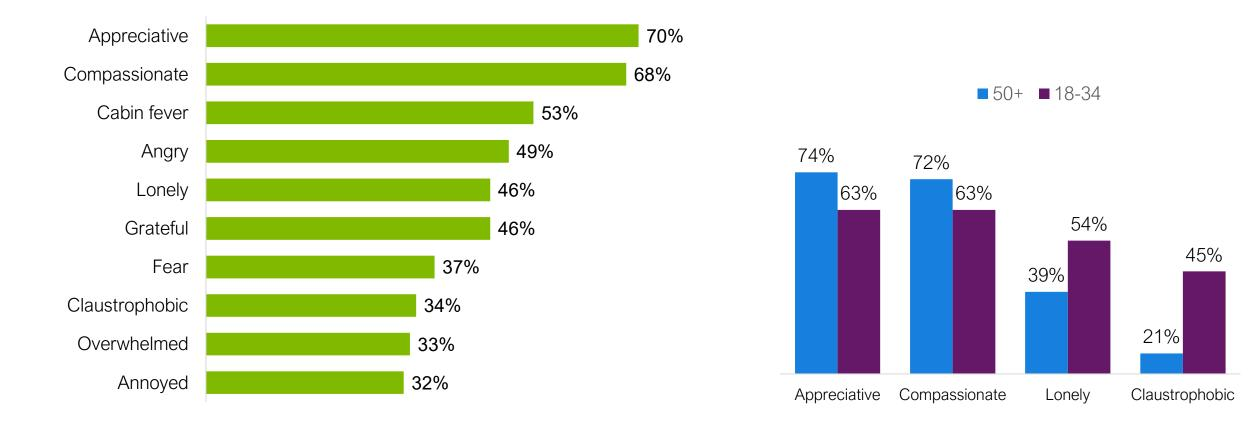




Source: Harris Poll COVID19 Tracker Wave 2-9 BASE: GENERAL PUBLIC W7 (2013); W8 (2029); W9 (2050) Q9 Do you think your income in 2020 will be lower, higher or about the same as it was in 2019?

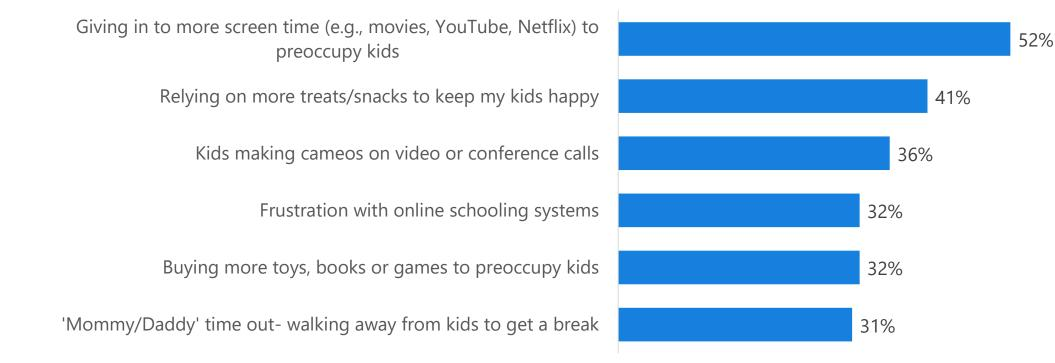
### WE ARE EXPERIENCING A MIX OF EMOTIONS UNDER QUARANTINE

Have you felt any of the following since the stay-home orders have gone into effect?



### AMERICANS ARE TUNING IN, PARENTS ARE TUNING OUT

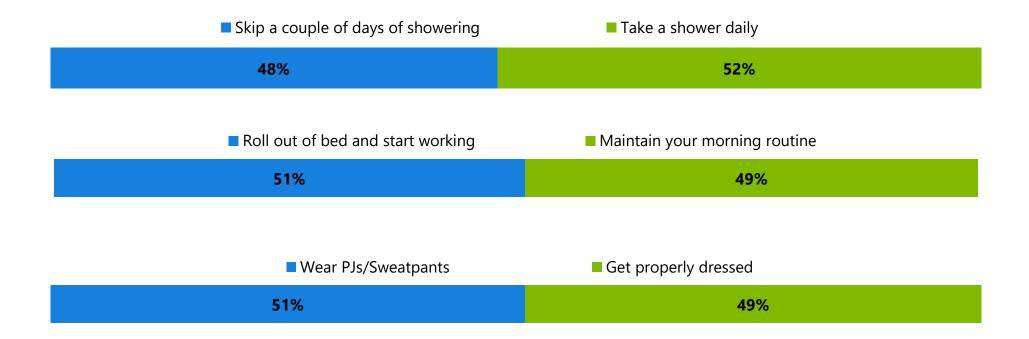
As a parent, have you experienced any of the following since the stay-home orders have gone into effect? % Yes



Source: Harris Poll COVID19 Tracker Wave 2-8 <u>BASE: PARENT W7 (1099) ; W8 (1131)</u> FR04 As a parent, have you experienced any of the following since the stay-home orders have gone into effect? % Yes <u>BASE: GENERAL PUBLIC W5 (2016); W8 (2029)</u> MED01 Have you increased or decreased your time spent on the following since the COVID19 outbreak, or has it not changed?

### NEARLY HALF OF US ARE SKIPPING DAILY SHOWERS & WORKING IN PJ'S

While working from home, are you more likely to...

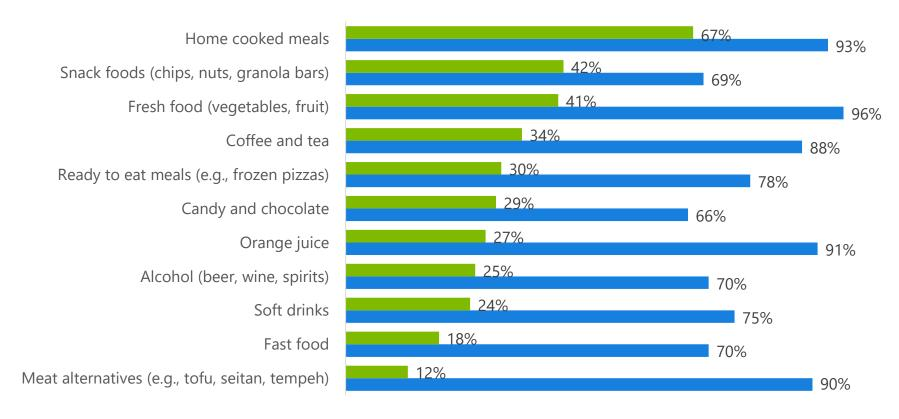


### 51% say they are **ACTUALLY WORKING MORE NOW** that they are home than they were in the office

Source: Harris Poll COVID19 Tracker Wave 2-8 BASE: Working From Home Since The Coronavirus Pandemic (724) FR02\_1 While working from home, are you more likely to...

# THE SHELTER IN PLACE DIET EQUAL PARTS HEALTH & INDULGENCE

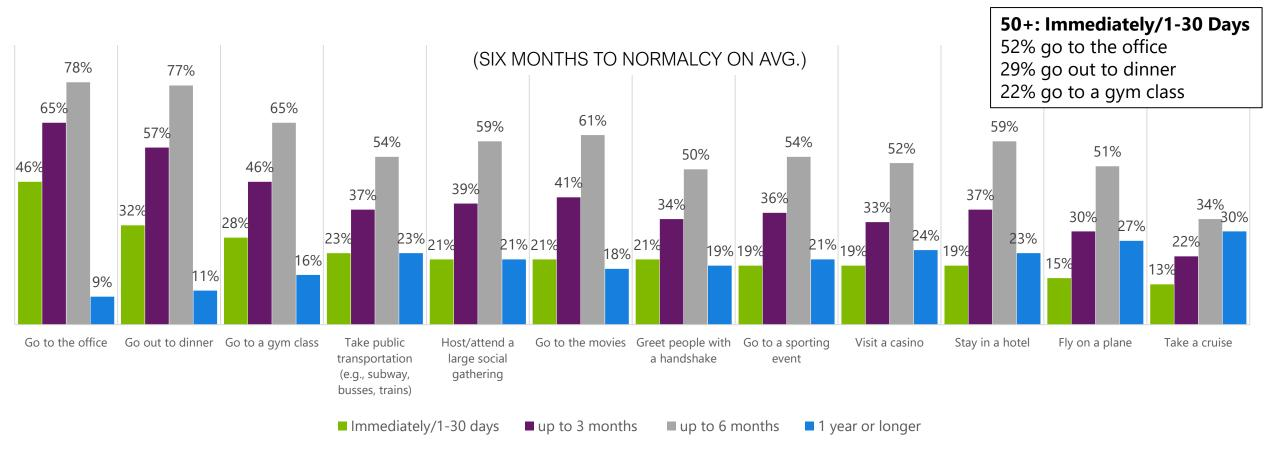
#### Since the coronavirus outbreak are you consuming more or less of the following?



Already Consuming More Plan to Maintain or Increase

# CONSUMER CONFIDENCE CORRELATES WITH DISTANCE & FAMILIARITY

Once the government provides information that the spread of the virus is flattening how long will it take you to do each of the following?



Source: Harris Poll COVID19 Tracker Wave 11

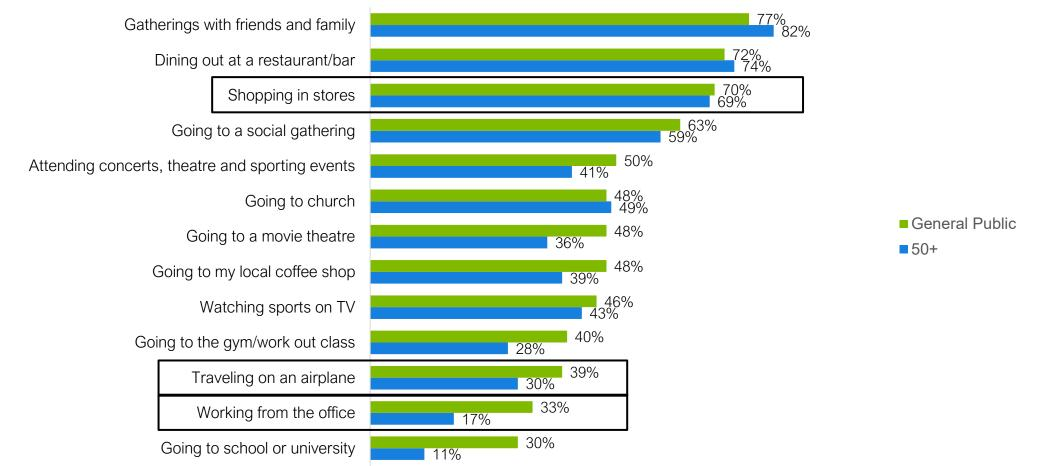
BASE: GENERAL PUBLIC & APPLICABLE RESPONSE W11 (VARIES)

Q33B Once the government provides information that the spread of the virus is flattening how long will it take you to do each of the following?

# HOWEVER, AMERICANS WANT THEIR LIFE BACK

#### How much would you say you miss each of the following during this time of virus-related shutdowns?

% A lot/Somewhat

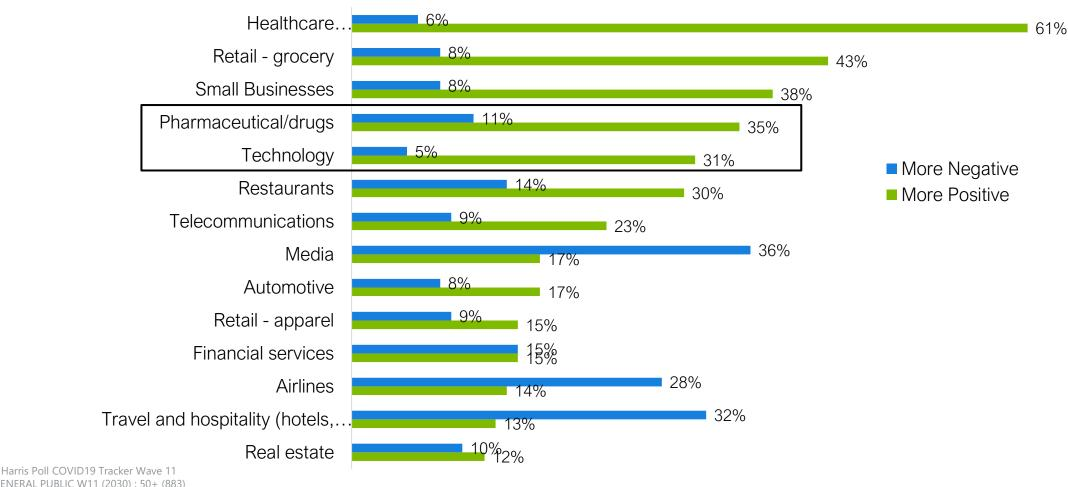


Source: Harris Poll COVID19 Tracker Wave 11 BASE: GENERAL PUBLIC W11 (2030); 50+ (883)

FR05 How much would you say you miss each of the following during this time of virus-related shutdowns?

# THERE HAS BEEN A RESURGENCE IN POSITIVE INDUSTRY IMPRESSIONS SINCE COVID19 AMONG 50 + AMERICANS

How has your view of each of the following industries changed since the start of the coronavirus pandemic? (Among 50+)

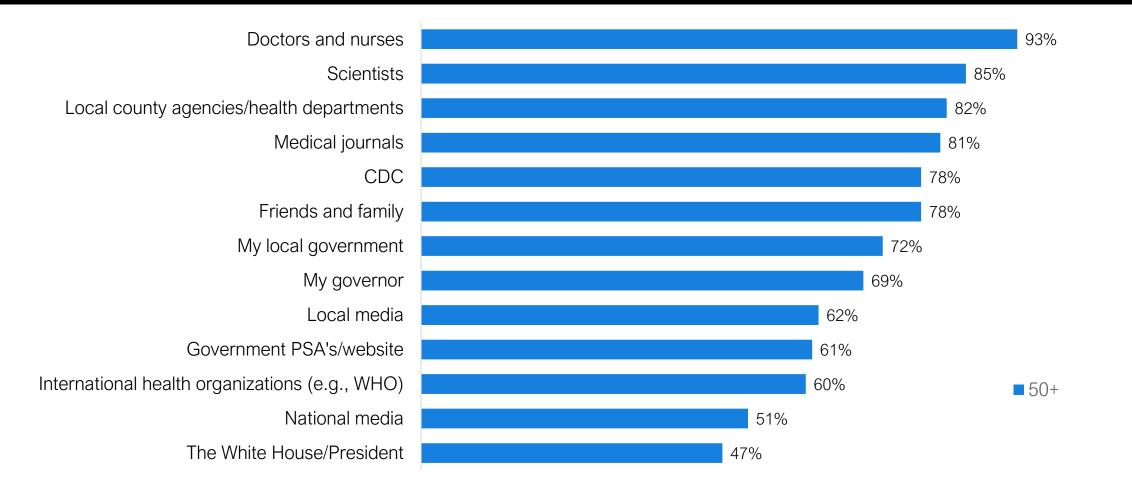


Q38 How has your view of each of the following industries changed since the start of the coronavirus pandemic?



# AND THERE IS A RENEWAL OF TRUST IN INSTITUTIONS AMID THE PANDEMIC AMONG 50+ AMERICANS

How trustworthy do you think each of the following sources are to provide accurate information regarding the coronavirus outbreak? Summary of Very + Somewhat trustworthy



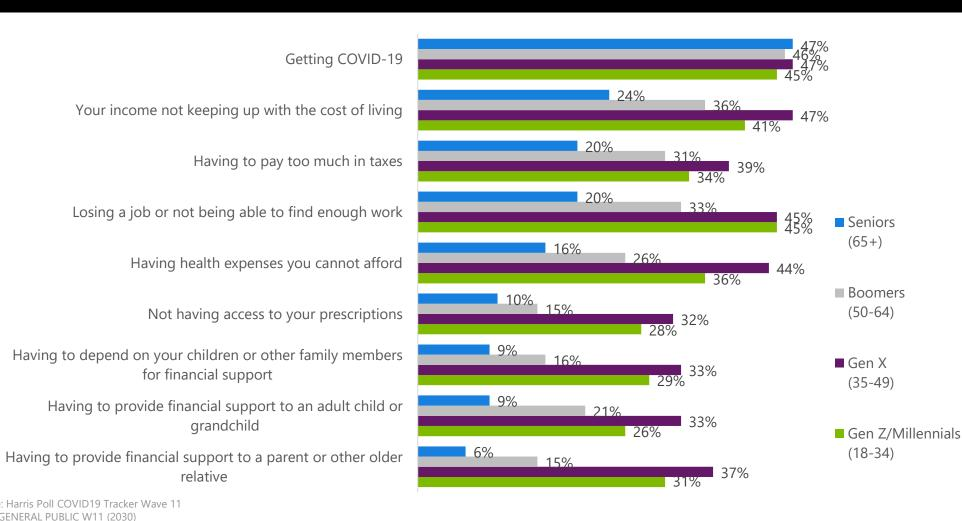
Source: Harris Poll COVID19 Tracker Wave 11

BASE: 50+ (883)

Q24. How trustworthy do you think each of the following sources are to provide accurate information regarding the coronavirus outbreak?

### 50+ ARE MORE WORRIED ABOUT GETTING COVID19 & LOSING INCOME THAN THEY ARE CONCERNED ABOUT HEALTHCARE ACCESS & AFFORDABILITY

#### Since the COVID-19 pandemic how often do you personally worry about each of the following?



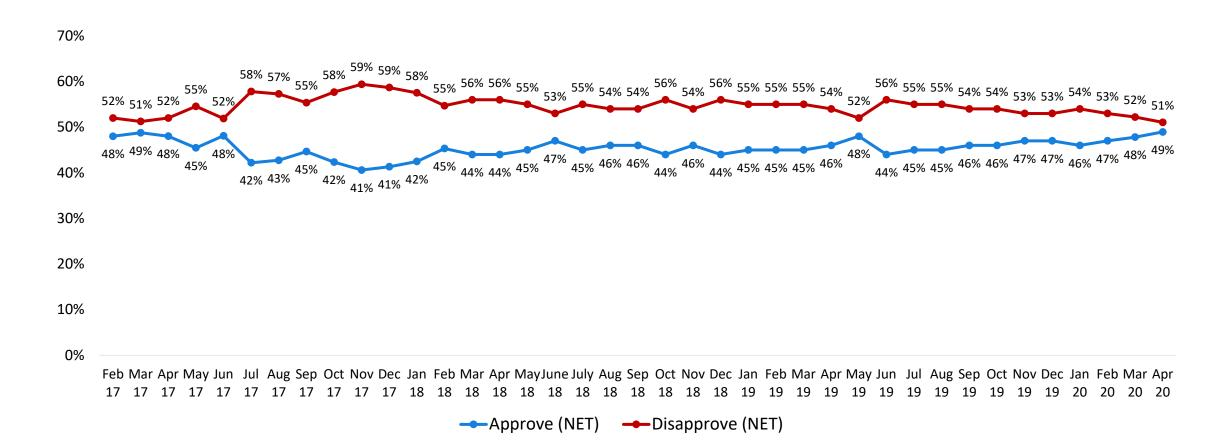
NUR05 Since the COVID-19 pandemic how often do you personally worry about each of the following?

#### **50+** 30% often worry about income not keeping up with cost of living

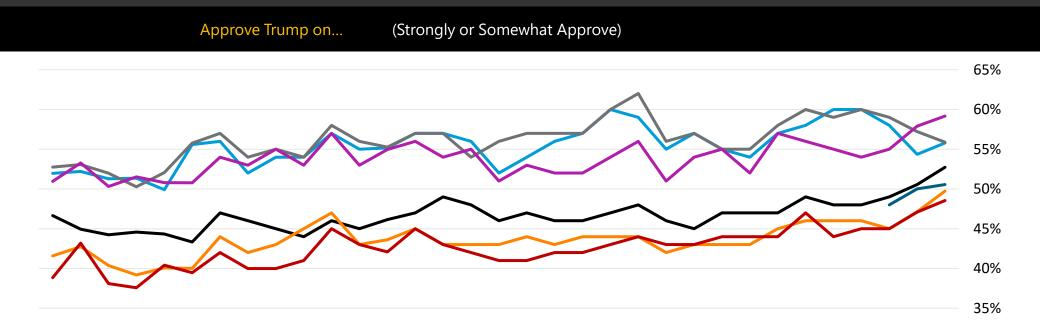
% Often Worry

### TRUMP APPROVAL CONTINUES TO INCREASE, NOW AT 49 PERCENT

President Trump Overall Approval



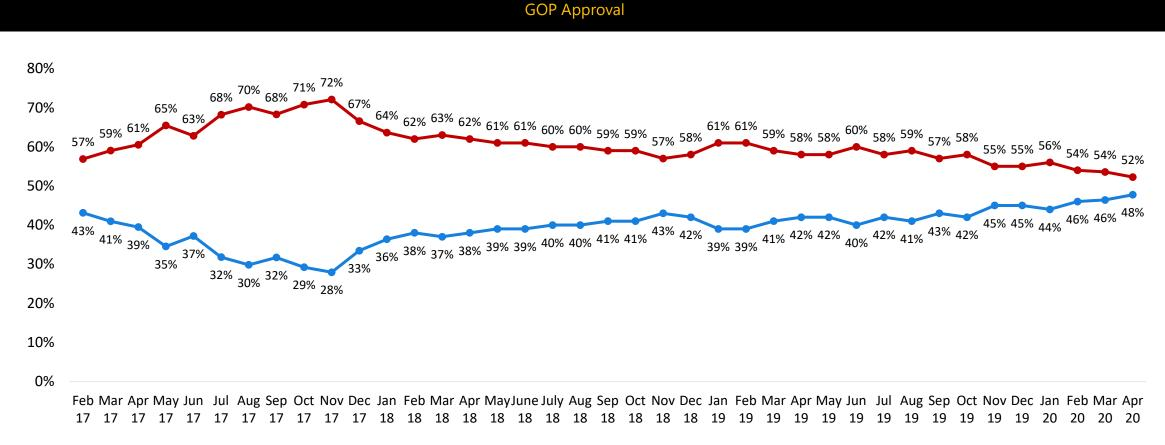
### HALF OF VOTERS CREDIT TRUMP ON HANDLING THE CORONAVIRUS CRISIS; HIS HANDLING OF THE ECONOMY & STIMULATING JOBS CONTINUES TO RECEIVE MAJORITY APPROVAL



h	2	0/
3	υ	70

	Aug	Sept	t Oct	Nov	Dec	Jan	Feb	Mar	Apr	May	June	July	Aug	Sep	Oct	Nov	Dec	Jan	Feb	Mar	Apr	May	June	July	Aug	Sep	Oct	Nov	Dec	Jan	Feb	Mar Apr
The Economy	52%	52%	51%	ő 51%	50%	56%	56%	52%	54%	54%	57%	55%	55%	57%	57%	56%	52%	54%	56%	57%	60%	59%	55%	57%	55%	54%	57%	58%	60%	60%	58%	54% 56%
Stimulating Jobs	53%	53%	52%	۶ <b>0%</b>	52%	56%	57%	54%	55%	54%	58%	56%	55%	57%	57%	54%	56%	57%	57%	57%	60%	62%	56%	57%	55%	55%	58%	60%	59%	60%	59%	57% 56%
Fighting Terrorism	51%	53%	50%	۶2% ۵	51%	51%	54%	53%	55%	53%	57%	53%	55%	56%	54%	55%	51%	53%	52%	52%	54%	56%	51%	54%	55%	52%	57%	56%	55%	54%	55%	58% 59%
Immigration	47%	45%	44%	۶ <b>45%</b>	6 44%	6 43%	47%	46%	45%	44%	46%	45%	46%	47%	49%	48%	46%	47%	46%	46%	47%	48%	46%	45%	47%	47%	47%	49%	48%	48%	49%	51% 53%
	42%	43%	40%	۶ <b>39%</b>	5 <b>40%</b>	5 <b>40%</b>	44%	42%	43%	45%	47%	43%	44%	45%	43%	43%	43%	44%	43%	44%	44%	44%	42%	43%	43%	43%	45%	46%	46%	46%	45%	47% 50%
Administering the Gov't	39%	43%	38%	6 38%	5 <b>40%</b>	5 <b>39%</b>	42%	40%	40%	41%	45%	43%	42%	45%	43%	42%	41%	41%	42%	42%	43%	44%	43%	43%	44%	44%	44%	47%	44%	45%	45%	47% 49%
Reacting to Coronavirus																															48%	50% 51%

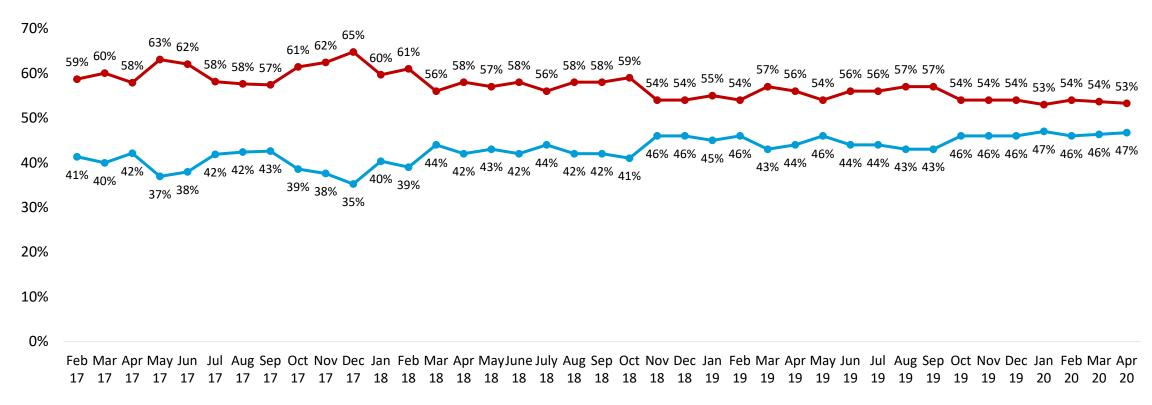
### **GOP APPROVAL IS NOW IN THE HIGH FORTIES**



--- Approve --- Disapprove

### AS IS APPROVAL FOR DEMOCRATIC PARTY

Democratic Party Approval



Approve — Disapprove

### **STATE INSTITUTIONS & MEDICAL REPRESENTATIVES ARE SEEN VERY FAVORABLY**

	'	45%			34%	1%9% 6% <mark>3%</mark>		Favorable	Unfavorable
	Centers for disease control	25%		47%		2%10% 10% 6%		80%	10%
	Dr. Anthony Fauci	32%		32%	9%	6 14% 9% <mark>4%</mark>	U.S. Military	72%	16%
	Barack Obama	35%		22%	6% 12	24%	Centers for disease control	64%	13%
Federal Emergency Management Administration			41%		1	9% 14% <mark>5%</mark>	Dr. Anthony Fauci Barack Obama	57%	36%
Department of Justice			39%	1%	18%	19% 10%	FEMA	55%	19%
U.S. Public Heal	U.S. Public Health Service Commissioned Corps			1	.4%	25% 8% 4%	Department of Justice	51%	29%
	Joe Biden	21%	28%	1989	<b>%</b> 17%	26%	USPHSCC	49%	12%
	Andrew Cuomo	20%	25%	10%	17%	15% 13%	Joe Biden	49%	43%
	Bernie Sanders	18%	27%	1%8%	17%	29%	Andrew Cuomo	45%	27%
Very favorable	Bill Clinton	16%	29%	1%11%	18%	26%	Bernie Sanders	45%	45%
	Mike Pence	22%	22%	3% 129	<b>%</b> 17%	25%	Bill Clinton	45%	43%
Favorable	Donald Trump	26%	18%	14% 1	1%	40%	Mike Pence	44%	42%
	Dr. Ben Carson	15%	24%	11%	20%	14% 16%	Donald Trump	44%	51%
Never heard of them	Elizabeth Warren	13%	25%	% 14%	15%	28%	Dr. Ben Carson	40%	29%
_ <b>.</b>	Hillary Clinton	14%	24% 19	7% 16	5%	38%	Elizabeth Warren	38%	43%
No opinion	Dr. Deborah Birx	14%	24%	26%		22% 9% 6%	Hillary Clinton	38%	54%
	Nancy Pelosi	15%	20% 3%	10% 🗾	3%	39%	Dr. Deborah Birx	37%	15%
Unfavorable	Amy Klobuchar	10%	23% 14	%	23%	16% 14%	Nancy Pelosi	35%	52%
Very unfavorable	Mitch McConnell	10%	20% 9%	21%	15%	26%	Amy Klobuchar	32%	30%
	Chuck Schumer	10%	17% 12%	21%	15%	26%	Mitch McConnell	29%	41%
	Gavin Newsom	11%	15% 29	9%	25%	12% 9%	Chuck Schumer	27%	41%
	William Barr	11%	14% 20%		25%	12% 19%	Gavin Newsom	26%	21%
	Dr. Jerome Adams	9%	16%	36%		26% <u>8% 6%</u>	William Barr	25%	31%
	Bill DeBlasio	7%	17% 19%	2	.6%	14% 17%	Dr. Jerome Adams	25%	14%
	J.B. Pritzker	6% 9%	459	%		26% 8% 6%	Bill DeBlasio	24%	31%
: Registered Voters (n=2394)	Peter Gaynor	4 8%	48%			27% 8% <mark>5%</mark>	J.B. Pritzker	15%	14%

#### Favorability of Political Figures and Groups

F1 Now we will show you some names. Please indicate if you have a favorable or unfavorable view of that person - or if you've never heard of them.

### BIDEN BEATS TRUMP ON A VARIETY OF ISSUES, WHILE TRUMP WINS ON STANDING UP TO CHINA & IRAN AND SHAKING UP WASHINGTON

#### Does this apply more to . . . .

	Donald Trump	Joe Biden
eft	33%	67%
ge	36%	64%
on 📃	39%	61%
ner 📃	41%	59%
ne 📃	42%	58%
ns	43%	57%
ire 📃	43%	57%
ent 📃	43%	57%
rol 📃	44%	56%
ses 📃	45%	55%
us 📃	45%	55%
sts 📃	47%	53%
rs 📃	47%	53%
ely 📃	47%	53%
es 📃	48%	52%
ge	48%	52%
on	48%	52%
ny 📃	49%	51%
de 📃	50%	50%
m	51%	49%
on	51%	49%
an	56%	44%
on 📃	62%	38%
ht 📃	65%	35%
iks 📃	66%	34%

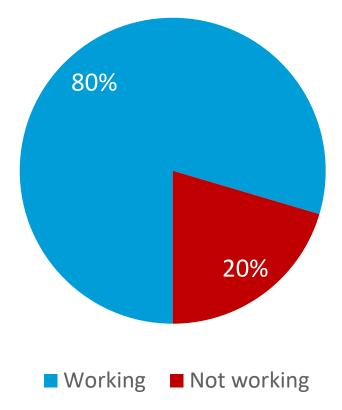
Is too far too the lef Would do the best job on the environment and climate chang Would do the best job on education Would bring people togethe Cares about people like m Listens to the problems of American Would do the best job on healthcar Has the experience to be presiden Would do the best job on gun contro Will keep his campaign promise Can best manage a pandemic like coronaviru Would stand up to special interest Can best handle foreign affairs Is too old to be president effectivel Will stand up for members of the Armed Services Represents chang Would do the best job on immigratio Can best manage the econom Would do the best job on trad Can best contain terrorism Would do the best on job creatio Will stand up to China and Ira Will shake up Washingtor Is too far to the right Tells you what he think

#### BASE: Registered Voters; Split Sample (n=1322-1359)

HORSE3B:Now I will read you some words or phrases and ask you to select who they apply to most. Does this apply more to ...

### 8 IN 10 VOTERS BELIEVE THAT SOCIAL DISTANCING MEASURES HAVE BEEN WORKING

Do you think mitigation efforts such as the 45 days of social distancing ordered by the White House coronavirus taskforce are working or not working?

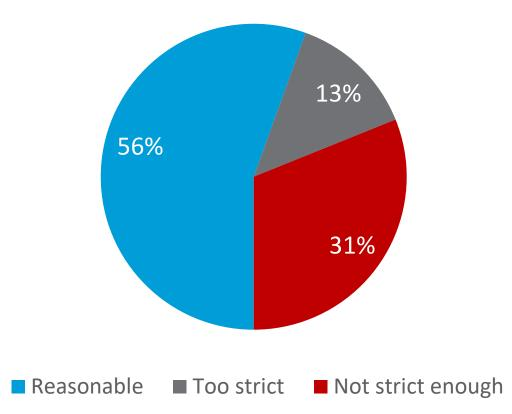


#### BASE: Registered Voters (n=2394)

COV042002: Do you think mitigation efforts such as the 45 days of social distancing ordered by the White House coronavirus taskforce are working or not working?

### OVER HALF OF VOTERS BELIEVE THE MEASURES THAT HAVE BEEN TAKEN TO CONTROL THE VIRUS ARE REASONABLE, WITH ANOTHER 3 IN 10 WANTING STRICTER MEASURES

Do you think that the measures taken to control the virus so far have been reasonable, too strict or not strict enough?

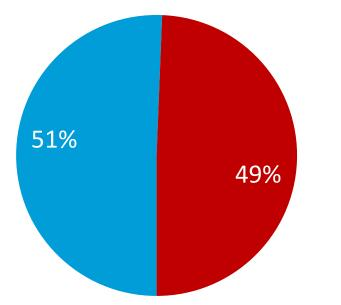


#### BASE: Registered Voters (n=2394)

COV032003: Do you think that the measures taken to control the virus so far have been reasonable, too strict or not strict enough?

### VOTERS ARE SPLIT ON WHETHER THEY BELIEVE PRESIDENT TRUMP HAS BEEN REACHING ACROSS THE AISLE, WHILE A MAJORITY SAY SPEAKER PELOSI'S ACTIONS HAVE BEEN LARGELY PARTISAN

Do you think that President Trump has reached across the aisle to work with Democrats or have his actions been mostly partisan? Do you think Speaker of the House Nancy Pelosi has been reaching across the aisle to work with Republicans or have her actions been mostly partisan?



60%

President Trump has been reaching across the aisle

His actions have been mostly partisan

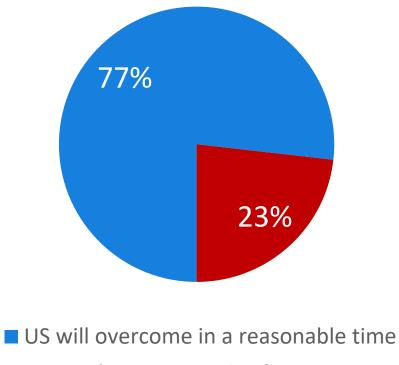
Speaker Pelosi has been reaching across the aisleHer actions have been mostly partisan

#### BASE: Registered Voters (n=2394)

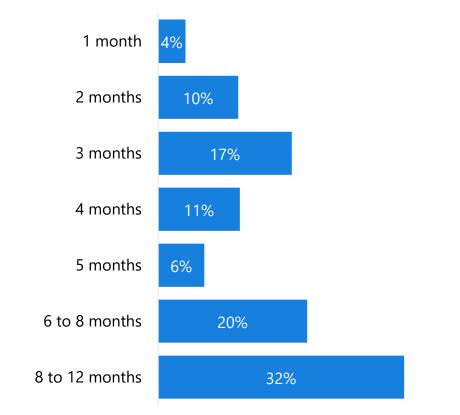
COV032012: Do you think that President Trump has reached across the aisle to work with Democrats or have his actions been mostly partisan? COV032013: Do you think Speaker of the House Nancy Pelosi has been reaching across the aisle to work with Republicans or have her actions been mostly partisan?

### VOTERS ARE OPTIMISTIC THE U.S. WILL OVERCOME THE CRISIS IN A REASONABLE AMOUNT OF TIME, WITH OVER HALF BELIEVING IT WILL TAKE 6-12 MONTHS TO RETURN TO NORMAL

Are you optimistic that the United States will overcome the coronavirus crisis in a reasonable time or pessimistic that the US won't overcome this for years? How long will it take before things return to the way they were before coronavirus started to spread?







#### BASE: Registered Voters (n=2394)

COV032017: Are you optimistic that the United States will overcome the coronavirus crisis in a reasonable time or pessimistic that the US won't overcome this for years? COV0320218: How long will it take before things return to the way they were before coronavirus started to spread?

# THANK YOU



www stagwellgroup com